Wildcats

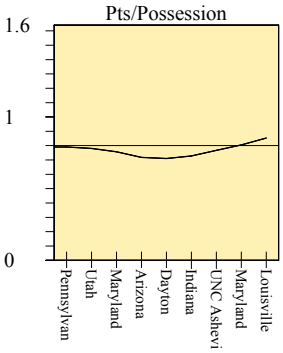
Pts/Possession
1.6
1
0
Pennsylvan
Utah
Maryland
Arizona
Dayton
Indiana
UNC Ashevi
Maryland
Louisville

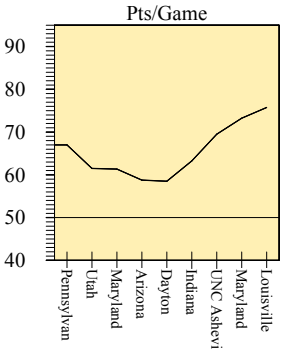
Pts/Game
90
80
70
60
50
40
Pennsylvan
Utah
Maryland
Arizona
Dayton
Indiana
UNC Ashevi
Maryland
Louisville

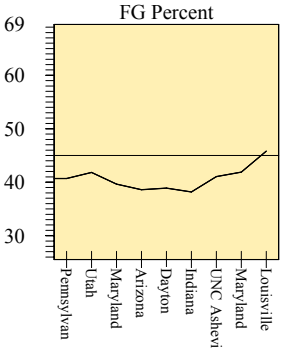
FG Percent
69
60
50
40
30
Pennsylvan
Utah
Maryland
Arizona
Dayton
Indiana
UNC Ashevi
Maryland
Louisville

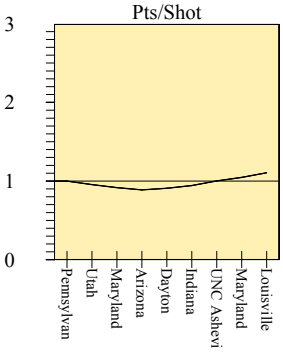
Pts/Shot
3
2
1
0
Pennsylvan
Utah
Maryland
Arizona
Dayton
Indiana
UNC Ashevi
Maryland
Louisville

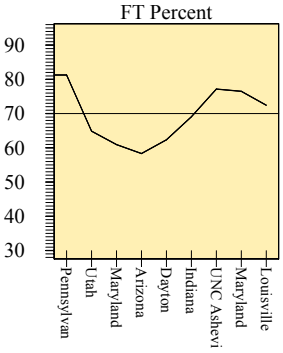
FT Percent
90
80
70
60
50
40
30
Pennsylvan
Utah
Maryland
Arizona
Dayton
Indiana
UNC Ashevi
Maryland
Louisville

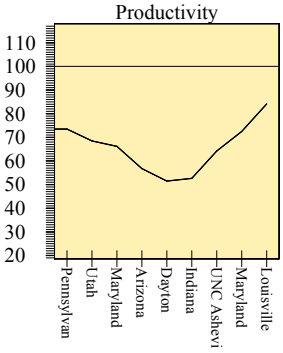
Productivity
110
100
90
80
70
60
50
40
30
20
Pennsylvan
Utah
Maryland
Arizona
Dayton
Indiana
UNC Ashevi
Maryland
Louisville

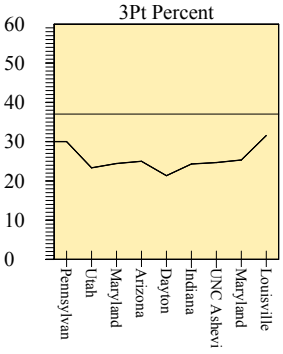
3Pt Percent
60
50
40
30
20
10
0
Pennsylvan
Utah
Maryland
Arizona
Dayton
Indiana
UNC Ashevi
Maryland
Louisville

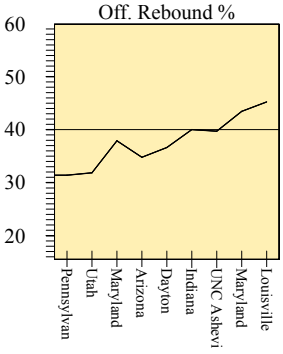
Off. Rebound %
60
50
40
30
20
Pennsylvan
Utah
Maryland
Arizona
Dayton
Indiana
UNC Ashevi
Maryland
Louisville

Wildcats

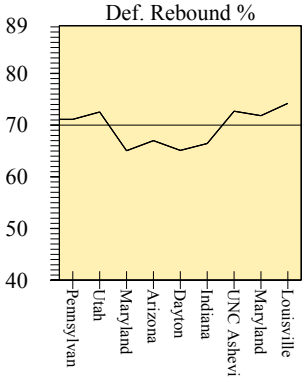
Def. Rebound %
89
80
70
60
50
40
Pennsylvan
Utah
Maryland
Arizona
Dayton
Indiana
UNC Ashevi
Maryland
Louisville

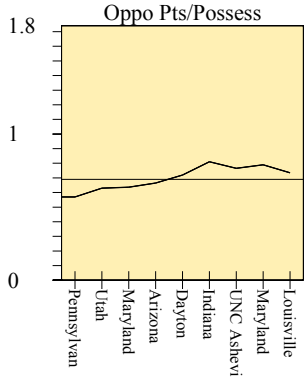
Oppo Pts/Possess
1.8
1
0
Pennsylvan
Utah
Maryland
Arizona
Dayton
Indiana
UNC Ashevi
Maryland
Louisville

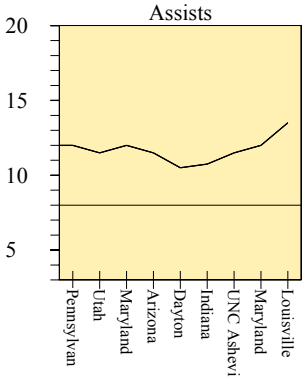
Assists
20
15
10
5
Pennsylvan
Utah
Maryland
Arizona
Dayton
Indiana
UNC Ashevi
Maryland
Louisville

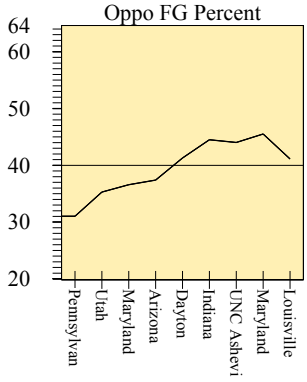
Oppo FG Percent
64
60
50
40
30
20
Pennsylvan
Utah
Maryland
Arizona
Dayton
Indiana
UNC Ashevi
Maryland
Louisville

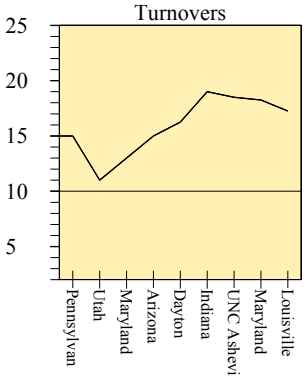
Turnovers
25
20
15
10
5
Pennsylvan
Utah
Maryland
Arizona
Dayton
Indiana
UNC Ashevi
Maryland
Louisville

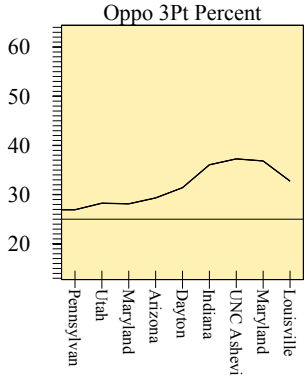
Oppo 3Pt Percent
60
50
40
30
20
Pennsylvan
Utah
Maryland
Arizona
Dayton
Indiana
UNC Ashevi
Maryland
Louisville

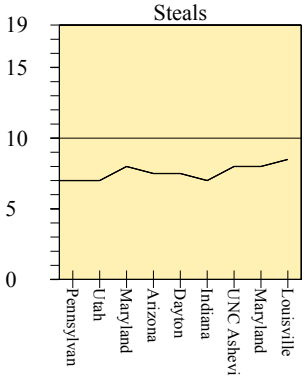
Steals
19
15
10
5
0
Pennsylvan
Utah
Maryland
Arizona
Dayton
Indiana
UNC Ashevi
Maryland
Louisville

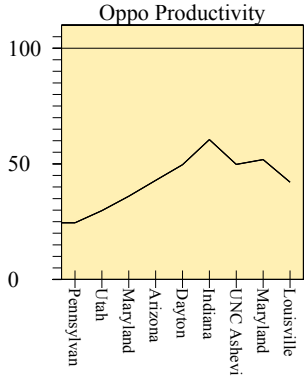
Oppo Productivity
100
50
0
Pennsylvan
Utah
Maryland
Arizona
Dayton
Indiana
UNC Ashevi
Maryland
Louisville